Upholding ESG with Strong Governance: Board Leadership & Regulation as Impetuses

Professor Lawrence Loh
Director
Centre for Governance and Sustainability
NUS Business School

2 August 2023

Findings of the Singapore Governance and Transparency Index 2023

Presented at the Singapore Governance and Transparency Forum

Agenda

- 1. Background
- 2. General Category
 - a. General Performance
 - b. Board Practices
 - c. ESG Practices
- 3. REIT & Business Trust Performance
- 4. Regulation Momentum
- 5. Summary

SGTI Partnership

A Collaboration Between





Centre for Governance and Sustainability NUS Business School



Strategic Media Partner

THE BUSINESS TIMES

SGTI Advisory Panel

Ms Chen Huifen Editor, The Business Times

Ms Rachel Eng Managing Director, Eng and Co. LLC

Mr Loh Hoon Sun Senior Advisor, Phillip Securities Pte Ltd

Mr Max Loh Khum Wai Former Managing Partner (Singapore & Brunei), EY

Mr Low Weng Keong Past Global President & Chairman of the Board, CPA Australia

SGTI Coverage

General Category (474)

REITs & Business Trusts (43)

Excluding 202 Companies:

- 3 newly listed
- 30 secondary listings
- 49 funds
- 75 suspended from trading
- 3 annual report not released for 2 years
- 20 delisted
- 22 others

Excluding 5 REITs & Business Trusts:

- 2 suspended from trading
- 1 delisted
- 2 others

Note:

SGTI 2023 assessed companies based on their annual reports for Financial Year 2022 released by 31 May 2023. Other sources of information for assessment include sustainability reports, websites and announcements on the SGX website.

SGTI Framework – General Category

B.R.E.A.D Base Score (100 points)

Board Responsibilities (35 points)

Rights of Shareholders (20 points)

Engagement of Stakeholders (10 points)

Accountability & Audit (10 points)

Disclosure & Transparency (25 points)

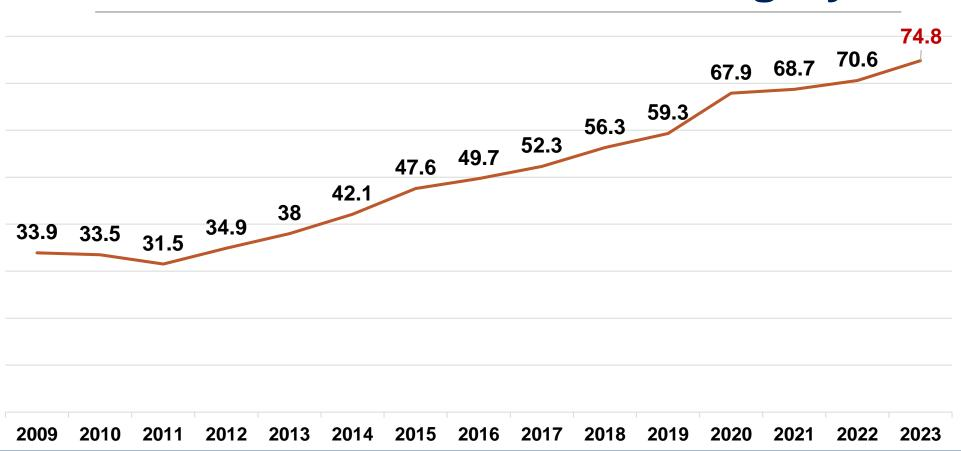


Adjustments for Bonus & Penalty (43 points)



Overall SGTI Score (143 points)

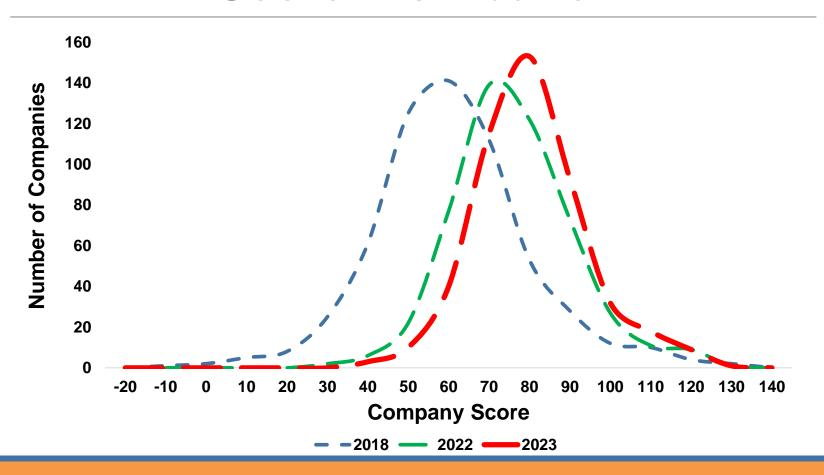
Mean Score – General Category



Score Change Breakdown

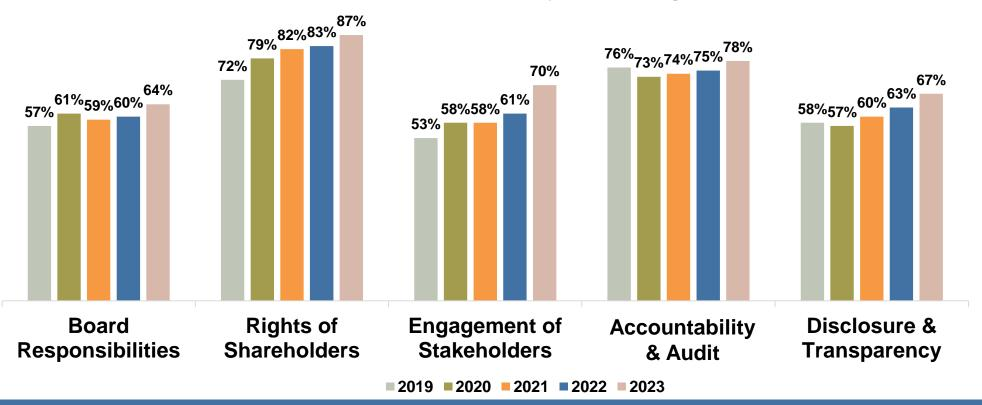
SGTI 2023				SGTI 2022			
Base SGTI 2023 Score	Bonus	Penalty	Overall SGTI 2023 Score	Base SGTI 2022 Score	Bonus	Penalty	Overall SGTI 2022 Score
69.3	14.8	9.3	74.8	66.3	13.6	9.3	70.6

Score Distribution

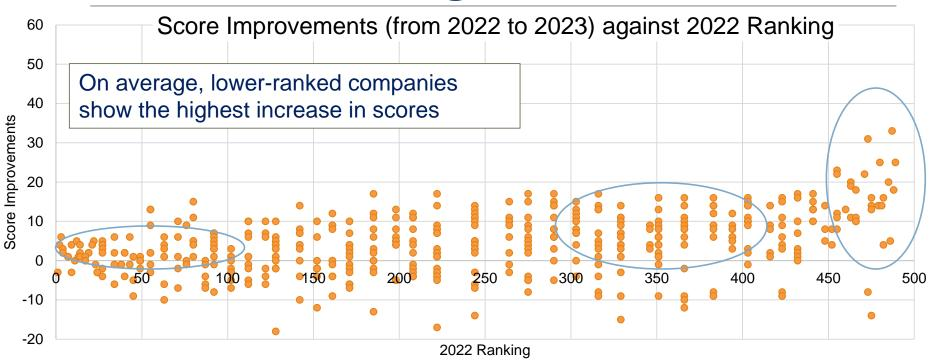


Sectional Scores

B.R.E.A.D Score by Percentage



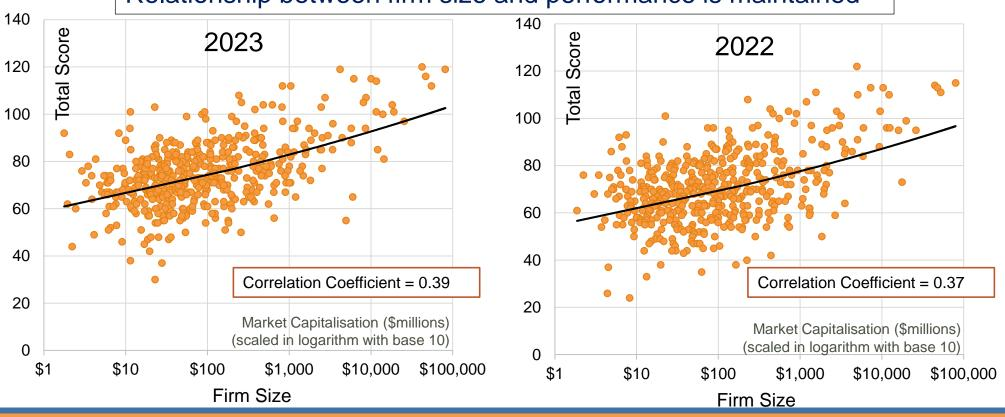
Range Effect



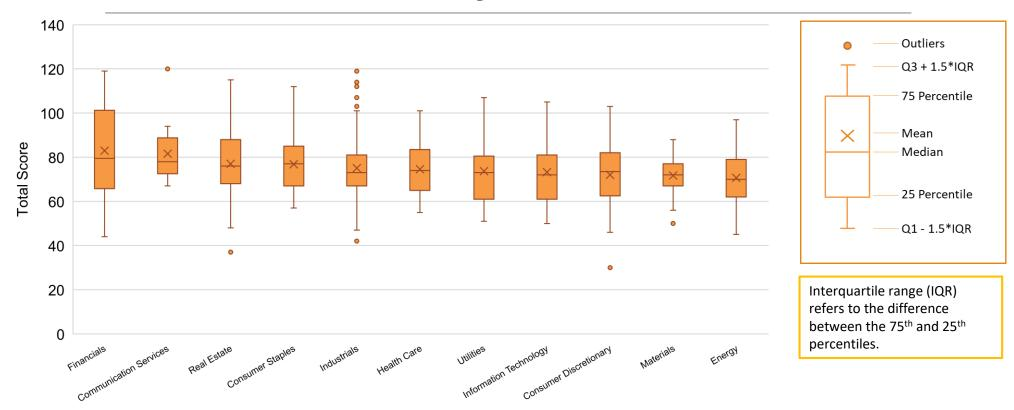
- Companies that were ranked top 100 in 2022 experienced a slight increase in scores (mean 1 point increase)
- Companies that were ranked from 300 400 in 2022 showed a general improvement in scores (mean 5 point increase)
- Companies that were ranked the lowest in 2022 showed significant improvement (mean 11 point increase)

Size Effect



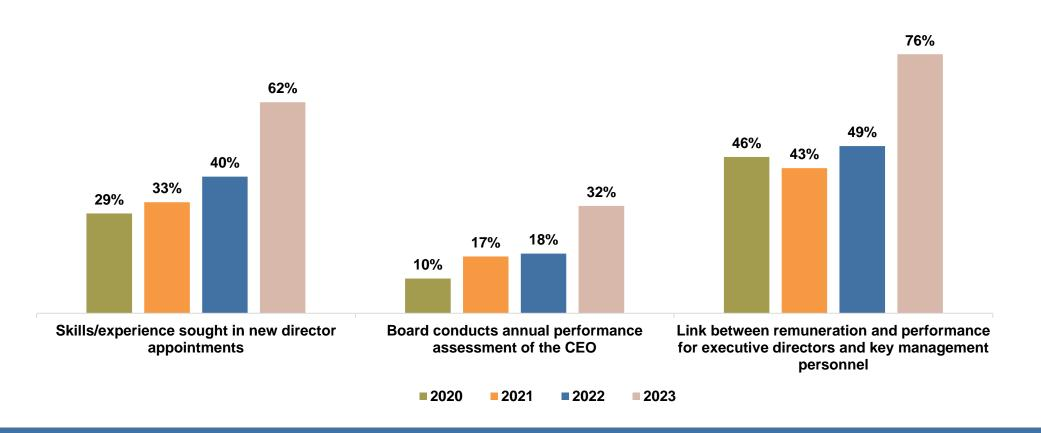


Industry Effect

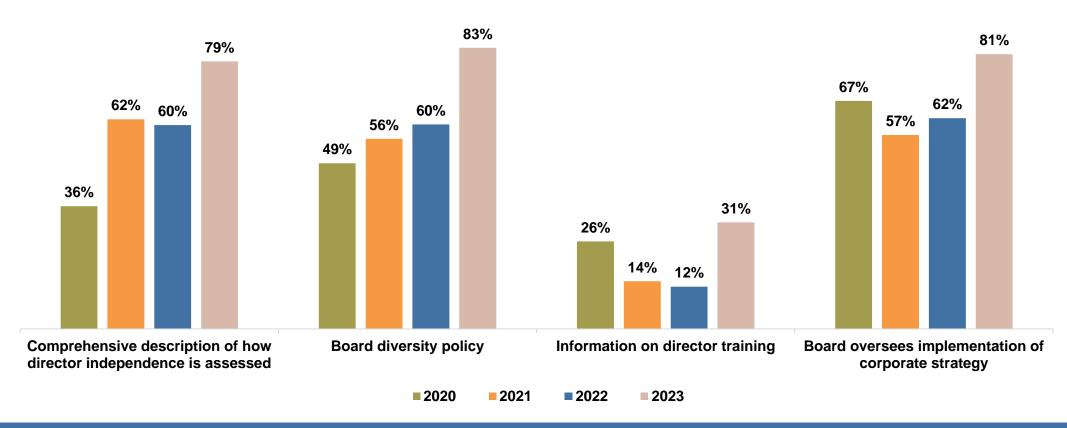


On average, Financials companies had higher mean scores and higher variations in scores compared with those in other industries

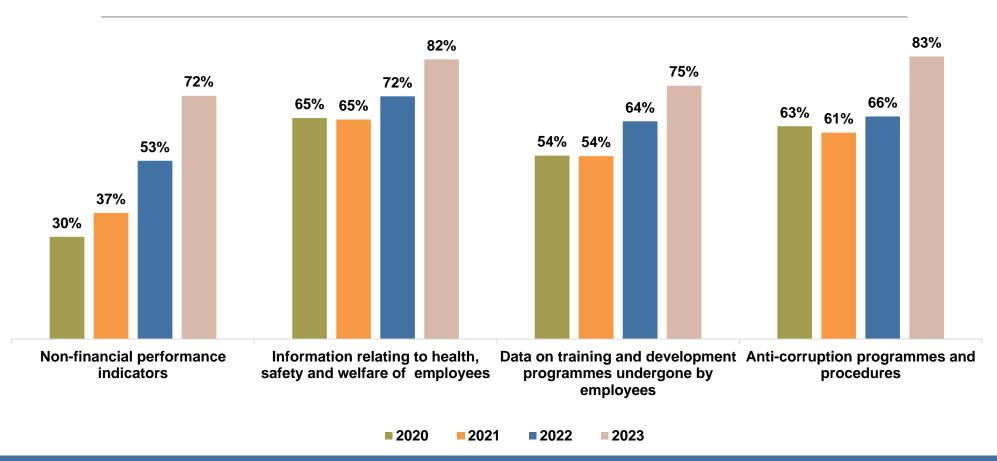
Board Nomination & Appraisal



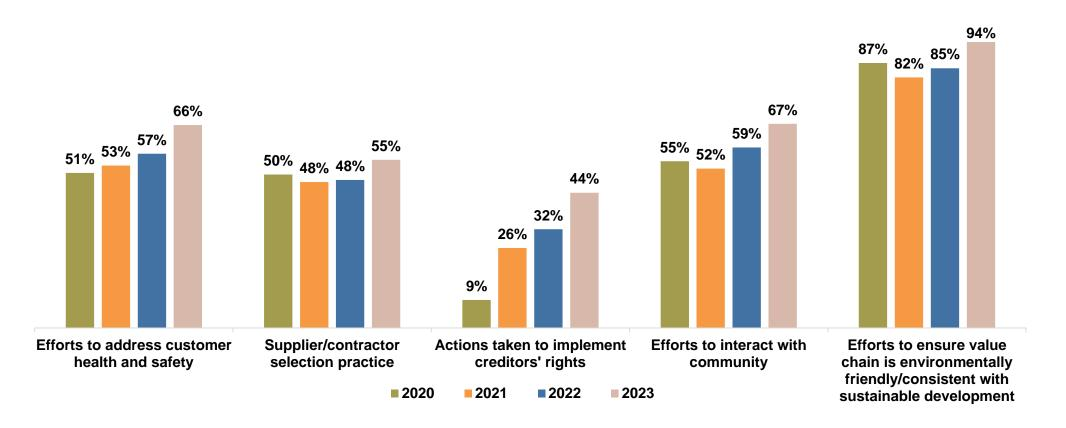
Board Independence, Competence & Duties



Internal ESG Issues



External ESG Issues



SGTI Framework – REITs & Business Trusts

Normalised Base Score (75 points)
(B.R.E.A.D)

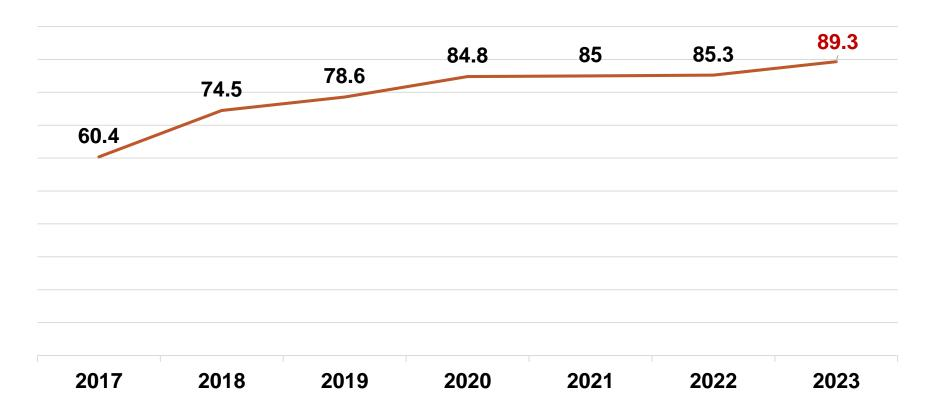
Board Responsibilities
Rights of Shareholders
Engagement of Stakeholders
Accountability & Audit
Disclosure & Transparency

Trust-Specific Items (25 points) (S.L.I.C.E) Structure Leverage **Interested Person Transactions** Competency of Trust Manager **L**moluments

Adjustments for Bonus & Penalty (43 points)

Overall SGTI Score (143 points)

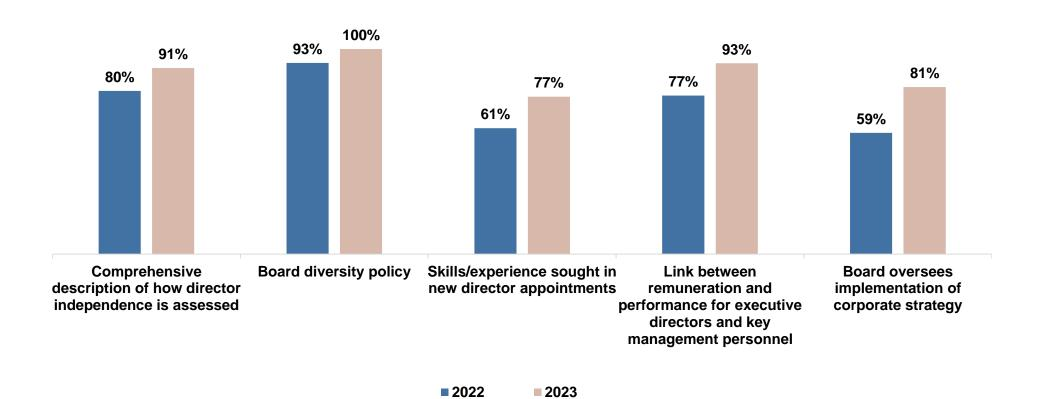
Mean Score – REITs & Business Trusts



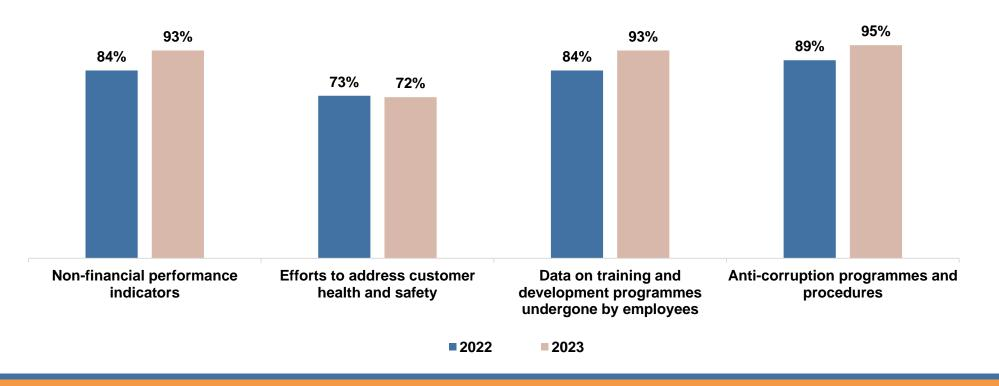
Score Change Breakdown – REITs & Business Trusts

2023				2022			
Base SGTI 2023 Score	Bonus	Penalty	Overall SGTI 2023 Score	Base SGTI 2022 Score	Bonus	Penalty	Overall SGTI 2022 Score
73.4	19.7	3.8	89.3	71.5	19.2	5.4	85.3

Board Practices: REITs & Business Trusts



ESG Practices: REITs & Business Trusts



Regulation Giving Momentum to Sustainable Corporate Governance

Improvement may be response to regulatory requirements and support, for example:

Listing Rule 710A [board diversity policy] (effective 1 Jan 2022)	↑ Board diversity disclosures		
Listing Rule 1207(18A, 18B) [whistleblowing policy] (effective 1 Jan 2022)	↑ Anti-corruption disclosures		
Listing Rule 720(7) [director sustainability training] (effective 1 Jan 2022)	↑ Director training disclosures		
Listing Rule 210(5)(d)(iii)/(iv) [nine-year ID term limit] (effective 1 Jan 2022 / 11 Jan 2023)	↑ Director independence disclosures		
Core ESG Metrics (initial release Dec 2021) Listing Rule 711B(1)(aa),(2) [climate-related disclosures] (effective 1 Jan 2022)	↑ ESG-related disclosures, including non-financial performance indicators		

Summary

- 1. SGTI 2023 **increased** almost five points, **largest quantum since 2020** (74.8 for General Category, 89.3 for REIT & Business Trust Category)
- Average scores in each of the five BREAD sections rose. Engagement of Stakeholders had the highest increase of 9 percentage points
- Significant increase in disclosure rates for various indicators related to board practices e.g. independence, competence, selection of directors, board committee meetings, nomination committees, training, appraisal

Summary

- 4. Also significant increase in disclosure rates for ESG practices most indicators had disclosure rates at least 8-10 percentage points higher than in 2022
- 5. Overall, regulatory requirements and support have helped listed companies to establish a solid governance foundation which they can leverage to integrate ESG factors into corporate strategy
- 6. Companies are now poised to develop **sustainable corporate governance**
 - → Expect regulatory authorities to continue to be a driving force, e.g. SRAC recommendations on ISSB-aligned climate-related disclosure requirements